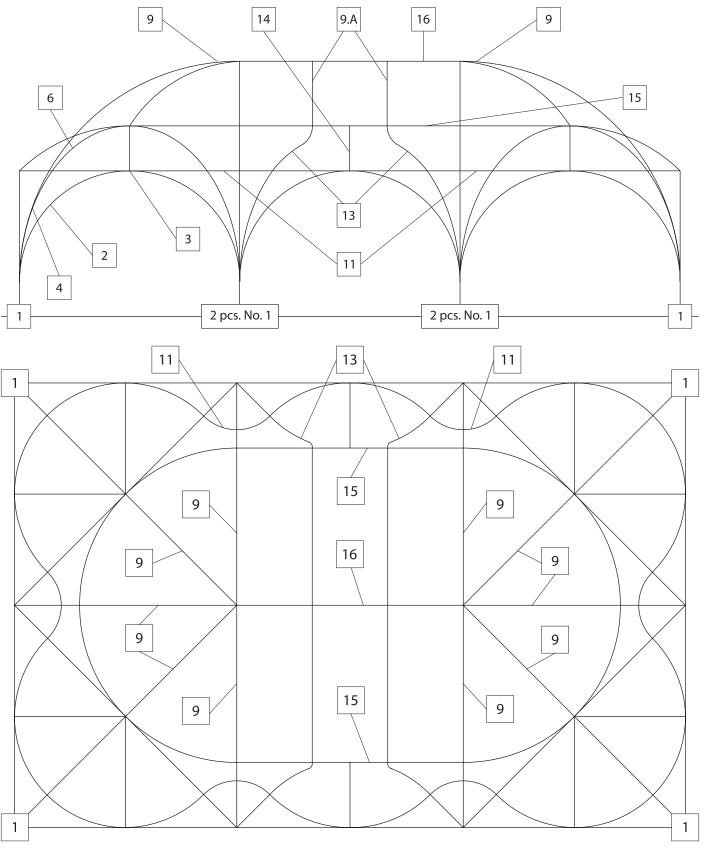
# DANCOVER®

Manual for Marquee Multipavillon 6x9m

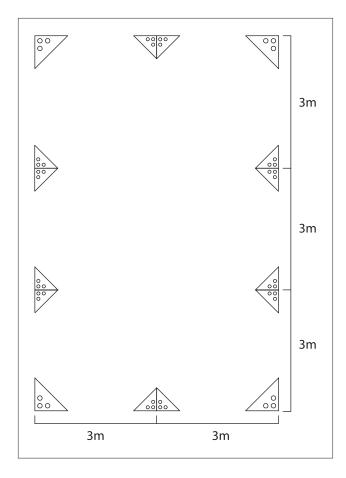
### **ASSEMBLY INSTRUCTION**



It is easy to assemble your marquee Multipavillon

Each package must contain																
No.	No.	No.	No.	No. 5	No. 6	No. 7	No. 8	No. 9	No. 9A	No. 10	No. 11	No. 12	No. 13	No. 14	No. 15	No. 16
16 pcs.	20 pcs.	10 pcs.	16 pcs.	22 pcs.	20 pcs.	2 pcs.	16 pcs.	10 pcs.	4 pcs.	6 pcs.	6 pcs.	4 pcs.	4 pcs.	2 pcs.	2 pcs.	1 pcs.

No. 1		Base
No. 2		Entrance tube
No. 3		Small horizontal tube
No. 4		Small corner tube
No. 5		Cross fitting
No. 6		Small top tube
No. 7		Top fitting
No. 8	[]-20202000	Ground pegs
No. 9		Large top tube
No. 10		Large corner tube
No. 11		Small curved tube
No. 12		Large horizontal tube
No. 13		S-tube
No. 14		Small oblique tube
No. 15		Straight tube w/ 3 fittings
No. 16		Straight tube w/ 2 fittings

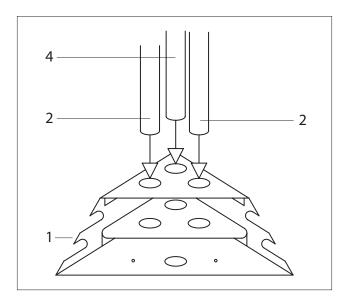


Place the 16 corner bases (1) as shown on drawing so they form a frame measuring 6x9 m.

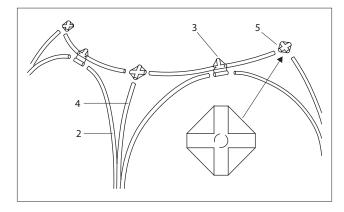
If the marquee is mounted outside use ground pegs (8) inserted into the ground with a hammer.

If the marquee is mounted on a concrete or wooden floor, the corner base can be fastened with concrete nails or screws.

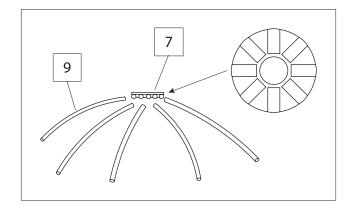
Fasten only one corner until the entire frame has been assembled in order to ensure that the other corner bases are placed correctly within the square.



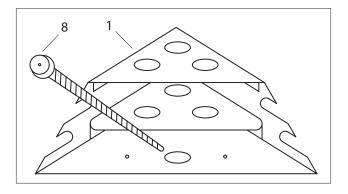
Place the longest tubes (2) in the 2 outermost holes in each corner base and the shorter tube (4) in the middle hole. Mount the tubes so the snap-and-click features points upwards.



Mount the tubes (2) in (3) for a complete arch. Mount the connector (5) with the middle tube (4). Mount the horizontal tubes (3) with the connectors (5) to make a ring.



Assemble and mount the top section consisting of (9) and (7).



Now you can fasten the remaining corner bases if necessary.

Finally, mount to cover onto the frame. Fasten the 4 straps at the ends of the cover to the 4 corner bases.

## DANCOVER®

### Contact information

Head office:

Dancover A/S Nordre Strandvej 119 G 3150 Hellebæk Denmark For more information please visit: www.dancovershop.com

### National contact

Denmark: 70 26 76 20

denmark@dancover.com

UK: 020 8099 7570 uk@dancover.com

Germany: 041 0266 7040 germany@dancover.com

France: 0975 181 800 france@dancover.com

Sweden: 040 233 262 sverige@dancover.com

Finland: 0 931 581 720 suomi@dancover.com

Poland: 22 300 8602 polska@dancover.com

Luxembourg: +49 041 0266 7040

luxembourg@dancover.com

Portugal: 308 800 899 portugal@dancover.com

Spain: 911 436 828

espana@dancover.com

Italy: 02 479 21 198 italia@dancover.com

Switzerland: 0840 000125 schweiz@dancover.com

Austria: 0662 626935 austria@dancover.com

Norway: 231 00 690 norge@dancover.com

Nederland: 0 858 880 524 nederland@dancover.com

Ireland: 0 151 33 003 ireland@dancover.com

Belgium: 0 28 08 08 09 belgique@dancover.com